Office of Educational Quality and Accountability 840 Research Parkway, Suite 455, Oklahoma City, OK, 73104 (405) 522-5399 Fax: (405) 525-0373

Web: http://www.EdProfiles.info

LEEDEY HIGH SCHOOL (9-12)

LEEDEY PUBLIC SCHOOLS

PO BOX 67, Leedey, OK 73654 Telephone: (580) 488-3377

65-I003-705

Community Characteristics

Community Group

About this District:

LEEDEY Square Miles Covered by District: 319 Number of School Sites in District: 2

Telephone: (580) 488-3424 Post Office Box 67 Leedey, OK 73654-0067



County: ROGER MILLS

Socioeconomic Data	School	<u>District</u>	Community Group Average	State Average
Ethnic Makeup Based upon Fall Enrollment:				
Caucasian	79.0%	84.0%	71.3%	48.9%
Black	0.0%	0.0%	0.9%	8.6%
Asian	1.6%	0.4%	0.6%	2.4%
Hispanic	3.2%	5.2%	10.0%	17.2%
Native American	14.5%	9.1%	9.7%	13.6%
Two or More Races	1.6%	1.3%	7.6%	9.3%
Average Property Valuation per Student	DNS	\$151,976	\$209,318	\$52,219
Students Eligible for Free/Reduced Lunch	38.7%	37.2%	51.0%	62.9%
U.S. Census Data (American Community Survey 2013-201	17.5-Year Estimate)			

District Population	816	1,054	7,610
% of Population under 18	29.3%	22.4%	24.5%
% of Children under 18 Living in Married-Couple Household	82.4%	72.4%	65.6%
Average Household Income	\$71,536	\$72,262	\$67,682
Median Household Income	\$54,688	DNS	\$49,767
% of Population below Poverty	12.5%	14.1%	16.2%
Unemployment Rate	2.0%	4.9%	5.7%
Highest Educational Level for Adults Age 25+			
Without H.S. Diploma	5.8%	11.2%	12.5%
H.S. Diploma Only	38.4%	39.0%	31.5%
Some College Education but No Degree	23.9%	22.1%	23.6%
Associate's Degree	6.4%	6.6%	7.6%
Bachelor's Degree and Above	25.5%	21.1%	24.8%

Preparation, Motivation & Parental Support

KG-3rd Graders Receiving Reading Remediation	DNS	8.2%	30.4%	37.7%
Average Number of Days Absent per Student (based on 175 school days)	7.7	8.6	8.5	10.4
Mobility Rate (Incoming Students)	4.7%	2.6%	5.7%	11.1%
Student Suspension Ratio: (Higher number is better.)				
There was 1 suspension (of 10 days or less) for every students.	31.0	115.5	35.0	15.6
There was 1 suspension (of more than 10 days) for every students.	None	None	420.1	181.4
Parents Attending Parent/Teacher Conference	80%	93%	85%	72%
Patrons' Volunteer Hours per Student	7.0	7.8	7.3	3.9

LEEDEY - LEEDEY HIGH SCHOOL 65-1003-705

2017-18 School Educational Process

Classroom & Administration Characteristics	School	<u>District</u>	Community Group Average	State Average
Fall Enrollment	62	231	179	1,291
Average Enrollment throughout the Year (ADM)	63	231	177	1,280
% of Students Identified as Gifted/Talented	DNS	6.9%	10.5%	13.9%
% of Students as English Language Learners (ELL)	0.0%	0.0%	1.0%	8.0%
% of Students in Special Education	27.4%	17.3%	16.5%	16.1%
Non-Special Ed. Teachers (Based on Full Time Equivalent, FTE):				
Number of Teachers	7.0	18.7	15.2	68.4
Average Salary (w/ Fringe)	\$51,237	\$48,637	\$45,633	\$45,964
% of Teachers with Advanced Degree(s)	22.3%	31.0%	23.5%	25.5%
Average Years of Experience	19.1	18.2	14.2	12.3
Special Education Teachers (FTE)	0.6	1.0	0.8	8.2
Counselors (FTE)	0.5	1.0	0.5	2.9
Other Certified Professional Staff (FTE)	0.1	2.0	0.8	6.3
Administrators (FTE)	0.5	1.9	1.6	6.7
Teachers per Administrator	15.2	10.6	9.8	11.4
Average Salary (w/ Fringe) per Administrative FTE	\$77,724	\$103,368	\$84,904	\$80,719

High School Curriculum (Only for HS with 12th Grade)

% of Juniors & Seniors Taking Career-Tech Offered Courses	82.1%	82.1%	68.6%	49.4%
% of HS Graduates Completing Regents' College-Bound Curriculum	100.0%	100.0%	89.8%	79.6%
Average HS Course Offerings by Site				
Non-electives:				
Fine Arts	4	4.0	3.3	8.1
Science	4	4.0	3.8	6.1
Mathematics	4	4.0	4.3	5.4
Computer Education	7	7.0	3.3	3.2
Social Studies	4	4.0	4.9	6.8
English Language Arts (ELA)	4	4.0	4.2	5.2
World Languages	1	1.0	0.4	2.4
Electives	20	20.0	11.6	15.5
Total Number of Courses Offered	48	48.0	35.9	52.6

Sources of District Revenues (All Funds)

District	60.7%	66.6%	41.5%
County	6.6%	3.2%	2.7%
State Dedicated	19.9%	11.7%	7.5%
State Appropriated	9.5%	13.4%	37.6%
Federal	3.4%	5.0%	10.7%
Estimated % of Bonding Capacity Utilized (Estimate of Needs)	79.9%	22.9%	61.9%

District Expenditures (Bond Funds Excluded)

	District		Community Group		Sta	te
	%	\$/ADM	%	\$/ADM	%	\$/ADM
Instruction	49.5%	\$6,630	48.9%	\$6,390	53.1%	\$4,193
Instructional Support	2.2%	\$293	2.2%	\$293	3.7%	\$295
Student Support	9.5%	\$1,275	5.7%	\$751	7.2%	\$565
School Administration	4.5%	\$598	4.9%	\$637	5.8%	\$458
District Administration	5.7%	\$769	6.3%	\$821	3.1%	\$241
District Support	19.7%	\$2,643	21.5%	\$2,811	18.0%	\$1,422
Other	8.8%	\$1,177	10.5%	\$1,369	9.1%	\$716
Total	_	\$13,384		\$13,072		\$7,891
Debt Service in Addition to Above		\$1,966		\$1,208		\$1,018

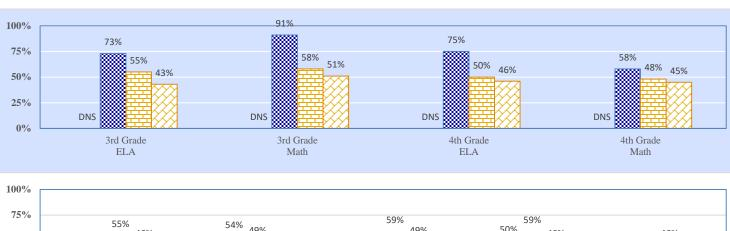
LEEDEY - LEEDEY HIGH SCHOOL 65-1003-705

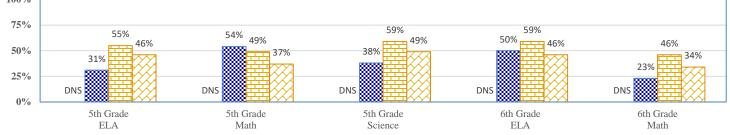
2017-18 Student Performance (Regular Education Students, Full Academic Year at This Site)

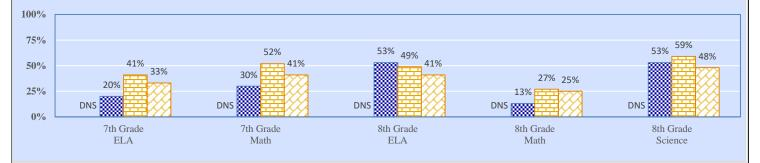


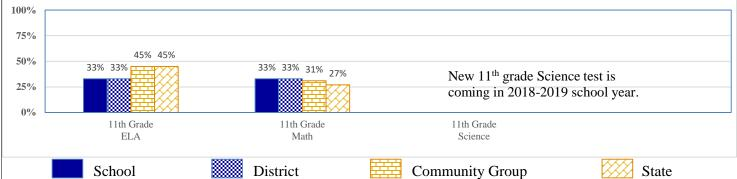
The state of Oklahoma adopted much higher performance standards in 2017. The test results are therefore not comparable to those from previous years.

% of Students Scoring Proficient and Above by Grade and Subject









Data Not Shown (DNS)

Possible Reasons: (1) Not Applicable

(2) Data Protected by Privacy Laws

(3) No Valid Data to Complete Calculation

LEEDEY - LEEDEY HIGH SCHOOL 65-I003-705

2017-18 Student Performance (All Students)

